ZERO+

GREAT COFFEE MORE CHOICES







GREAT COFFEE MORE CHOICES

Egro Zero+ is the ideal fully automatic coffee machine for all those locations with medium-low daily consumptions. It dispenses top quality beverages made from coffee, milk or soluble powders and manages to compact Egro-branded technology in just 33 centimeters. It is user-friendly, easy to clean, highly reliable and equipped with an innovative milk system. Recommended for daily outputs up to 150 cups, Egro Zero+ is designed to satisfy the various requirements of offices, self-service facilities, bakeries, retail stores and refreshment areas and is available in 3 versions: Pure Coffee, Quick Milk, Quick Milk PRO.

RECOMMENDED DAILY OUTPUT:

x150

CUPS PER DAY

HIGHLIGHTS



1

COFFEE

SWISS COFFEE TECHNOLOGY

The latest Egro coffee technologies and long-lasting components, for top-quality coffee and a perfect milk foam for all milk-based beverages.

2

INTERFACE

TOUCH-PAD

8-button user interface, 16 products ready to brew plus hot water and steam.

3

DESIGN

SPACE-SAVING DESIGN

Egro technology in just 33 cm width.

4

ADD-ONS

ADD-ONS FOR YOUR BUSINESS

Maximum flexibility and a wide portfolio of add-ons to personalise your products according to your business needs.

5

CLEANING

EASY TO CLEAN

Easy step-by-step daily cleaning program and water rinsing cycles.

SWISS COFFEE TECHNOLOGY



STAINLESS STEEL BREWING UNIT

The stainless steel brewing group with its 18 grams brew chamber capacity allows to brew delicious beverages out of all coffee blends or single origins.

STAINLESS STEEL FLAT BURRS

The stainless steel grinders ensure quality and precision, to consistently dispense the right amount of coffee for the beverage requested.

64 mm

BURRS DIAMETER

BEAN HOPPER CAPACITY

 $0.6 \, \text{kg} / 1.3 \, \text{lb}$

EACH BEAN HOPPER CAPACITY

BUILT-IN POWDER HOPPER

The built-in powder hoppers are the ideal solution for chocolate and all the other soluble products.

 $1.2 \, \text{kg} / 2.6 \, \text{lb}$

POWDER HOPPER CAPACITY

DUAL BOILER TECHNOLOGY

Two separate boiler for coffee preparation and steam.

0.61t/20.3oz

COFFEE BOILER CAPACITY

0.61t/20.3oz

STEAM BOILER CAPACITY







STEAM

----- WATER

COOL TOUCH STEAM WAND

WATER WAND

The Cool Touch steam wand can be handled in safety and comfort.

The separate water wand is extendable to suit all the operator's needs and it is possible to deliver water while brewing coffee.



MILK

QUICK MILK PRO

For those locations offering a wide variety of milk-based beverages on their menu, Egro LAB has developed Egro Zero+ Quick-Milk PRO, a version fitted with an innovative milk system. Thanks to the new pump module, located inside the fridge, the Quick Milk PRO ensures top quality milk-based drinks, allowing to adjust milk temperature and frothing levels for each beverage.



FXTRA-LARGI

EXTRA-LARGE COFFEE-BASED BEVERAGES

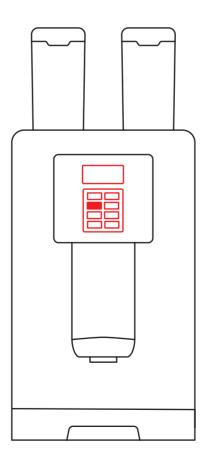
The volumetric pump on the Egro Zero+ is perfect for the rapid and non-stop preparation of all Extra-Large coffee-based beverages.

SMART INTERFACE



INTERFACE

The Egro ZERO+ menu enables the configuration and setting of 16 different beverages plus hot water and steam. It is possible to personalize the label and the description of each beverage. The menu is available in 11 languages, including Russian, simplified Chinese, traditional Chinese, Japanese and Korean.



THREE ACCESS LEVELS

Three dedicated menus offer baristas, managers and technicians the best user experience for their needs.

SELF-SERVICE MODE

Customers can prepare one drink at a time on their own, without the support of the staff.

BACKLIT TOUCHPAD

The user interface is intuitive and equipped with a backlit touchpad.

x11

MENU AVAILABLE
IN ELEVEN LANGUAGES
INCLUDING RUSSIAN,
SIMPLIFIED CHINESE,
TRADITIONAL CHINESE,
JAPANESE AND KOREAN.



Egro Zero+ is compact and powerful, easy to use and designed with top-quality components for total high reliability.

SPACE-SAVING DESIGN

Compact footprint: main unit and powder system in just 33 cm width.

 $33 \, \text{cm} / 12.9 \, \text{in}$

MAIN UNIT WIDTH

LED LIGHTS

Maximum visual comfort thanks to LED lights on the work area.



STAINLESS STEEL TRAY

In the self-service setup, the stainless steel tray is easy to remove and clean and has two different cup-placing positions, to ensure that any type of cup is always placed correctly under the brewing spout.

AUTOMATIC SPOUT

Adjusts the height of the brewing spouts to suit the drink selected and fit the type of cup being used. The spout is easy to remove for cleaning.

ADD-ON

Expand your horizons by adding a range of modules and optional equipment to your Egro Zero+.

x4

ADD-ON OPTIONS



QUICK MILK FRIDGE

Stylish, practical 4 litre Quick Milk Fridge with a brushed stainless steel door.

FRIDGE UNDER MACHINE (FUM)

The FUM 4-litre fridge can be placed right below the machine for best space optimization.

CUP WARMER

External cup warmer with adjustable temperature level and three heatable trays.

PAYMENT SYSTEMS

Enjoy utmost flexibility with a range of standard and optional payment system solutions.

CLEANING & MAINTENANCE

CLEANING

Fast and simple cleaning makes it easy to uphold high health and hygiene standards.

Egro ZERO+ provides a cleaning system which guides users through the procedure.

The user may rapidly and easily activate the complete cleaning cycle (6 minutes) with hot water and detergent by following the instructions as they appear on the display. The spout can be easily removed and cleaned.



B MILK LINE RINSING

A standard feature of the Zero+Quick-Milk PRO is the cold rinsing cycle of the milk circuit, followed by a blow out with air.

RINSING CYCLE

A rinsing cycle start automatically at a preset time after the last beverage delivery.

USB PORT

Zero+ comes with a USB port to transfer technical data and upload images and videos.

EASY ACCESS TO ALL COMPONENTS

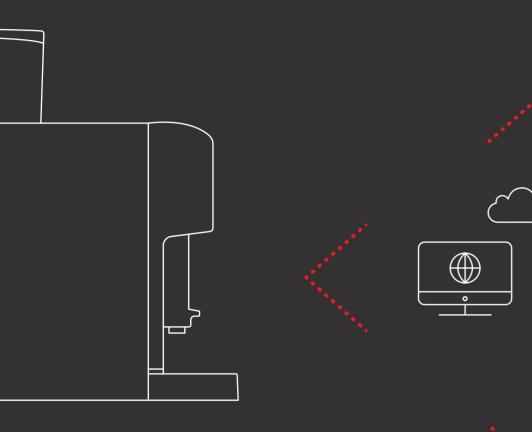
Easy access to the main internal components to facilitate maintenance operations and ensure high reliability.

1 DURA BREW

The brewing unit is equipped with Dura Brew, the hermetic sealing system that reduces maintenance costs and the total cost of ownership.

Egro Patented Technology

CONNECT



TELEMETRY SYSTEM

Connect: a remote telemetry system to adjust all the parameters, check statistics and ensure optimal functionality.

TIME TO CONNECT

Connect is a remote telemetry system to monitor all the operations performed by a single coffee machine or by a whole set of machines. Thanks to Connect, you can adjust the settings for coffee delivery, analyse consumption statistics and read any messages related to technical assistance and maintenance.

SOME BENEFITS



1

JUST-IN TIME CONTROL



2

REDUCED SERVICE COSTS



3

SALES OPTIMISATION



4

PREDICTIVE MAINTENANCE



5

CLOUD ENVIRONMENT



6

ALERTS



7

ALWAYS CONNECTED




8

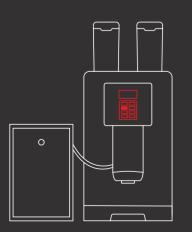
CONSUMPTION STATISTICS

ZERO+ TECHNICAL SPECIFICATIONS

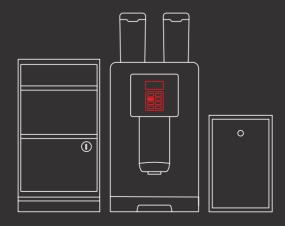
ZERO+ PURE COFFEE



ZERO+ QUICK MILK



ZERO+ QUICK MILK PRO



PERFORMANCE RECOMMENDED DAILY OUTPUT

150 Cups/Day

NOISE LEVEL DURING USE

<70 db

OPERATING PROGRAMMABLE

INTERFACE PANEL

BEVERAGES Touchpad

LANGUAGES AVAILABLE

COFFEE BREWING CHAMBER

18 gr

COFFEE BEAN HOPPER CAPACITY

0.6 kg / 1.3 lb cad

WATER

Central hot water outlet

By-pass single cup (only with the central hot water outlet)

 $W \times D \times H$ WEIGHT

DIMENSION 330 × 600 × 778 mm

45 kg / 99.2 lb

 $12,9 \times 23,6 \times 30,6$ in

POTENZA TOTAL POWER VOLTAGE

1.4 kW - 3.2 kW

FREQUENCY

1N 100-120V / 1N 220-240V

50-60 Hz

STEAM BOILER

COFFEE BOILER 0.5 | / 16.9 oz

0.5 | / 16.9 oz

OPTIONAL

BOILER

+ SEPARATE HOT WATER OUTLET (RIGHT SIDE)

+ BY-PASS SINGLE CUP

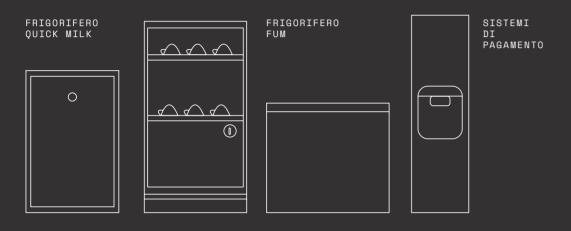
(ONLY WITH THE EXTERNAL HOT WATER OUTLET)

- + BUILT-IN POWDER HOPPER
- + 2ND BUILT-IN POWDER HOPPER
- + UNDER COUNTER GROUNDS CHUTE
- + COOL TOUCH STEAM WAND
- + AUTOMATIC SPOUT

TECHNICAL SPECIFICATIONS

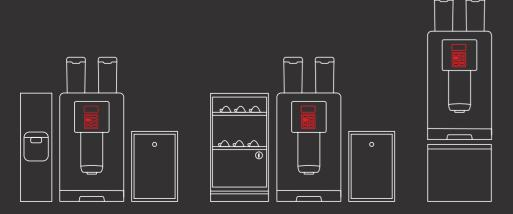
ZERO+

ADD-ON TECHNICAL SPECIFICATIONS



MAXIMUM FLEXIBILTY

SCALDATAZZE



QUICK MILK FRIDGE

 $\mathbb{W} \times \mathbb{D} \times \mathbb{H}$

230 × 460 × 340 mm 9 × 18.1 × 13.4 in

WEIGHT 14 kg / 30.1lb

POWER 0.10 kW

CAPACITY

4 I

VOLTAGE

1N 220-240V 50/60Hz

1N 120V 60 Hz

CUP WARMER

 $\mathbb{W} \times \mathbb{D} \times \mathbb{H}$

300 x 455 x 580 11.8 x 17.9 x 22.8 in

WEIGHT 14 kg / 30.1lb

POWER 0.42 kW

VOLTAGE

1N 230V 50-60 Hz

FRIDGE FUM $\mathbb{M} \times \mathbb{D} \times \mathbb{H}$

315 × 600 × 203 mm 12.4 × 23.6 × 8 in

WEIGHT 18.5 kg / 40 lb

POWER 0.08 kW

CAPACITY

4 I

VOLTAGE

1N 220-230V 50-60 Hz

115V 60 Hz

OTHER

+ PAYMENT SYSTEM

RANCILIOGROUP

ranciliogroup.com



an Ali Group company



The Spirit of Excellence